

PM Series Fiber Optic Extenders Owner's Manual



PM-FT102: PM series HDMI over Fiber Optic (2 LC) Extender Transmitter



PM-FR101: PM series HDMI over Fiber Optic (2 LC) Extender Receiver

PM Series Fiber Optic Standalone and Wall-plate type Extender

PureLink[™]

535 East Crescent Ave Ramsey NJ 07446, USA Tel: 201.488.3232 Fax: 201.621.6118 Website : <u>www.purelinkav.com</u> E-mail : <u>info@purelinkav.com</u>

For Technical Support, contact us at support@purelinkav.com

TABLE OF CONTENTS

Chapter 1. Introduction

1.1 Safety Precautions	3
1.2 Product Introduction	4
1.3 Package Contents	4

Chapter 2. Features and Specifications

5
6
6
8
9
12
13
13
14
16
19
20

Chapter 3. Installation and Operating Instruction

3.1 Installation	21
3.2 Operating Instruction	21
3.3 Cable Termination	23
3.4 Connector Pin Assignment	24

Chapter 4. Additional Information

4.1 Warranty	 26
4.2 FCC/CE Statement	 27

Chapter 1. Introduction

1.1 Safety Precautions

When using and installing Dtrovision PureLink product, adhere to the following basic safety precautions.

- Read and understand all instructions before using and installing this product.
- The safety and operating instructions should be retained for future reference.
- Always use the correct external power supply (indicated on the product label) when operating this unit.
- Unplug this product from the wall outlet before cleaning. Do not use liquid cleaners or aerosol cleaners. Use a damp cloth for cleaning.
- Mishandling of this product may lead to a fire or explosion hazard.
- Do not place any heavy objects or equipment on top of the product.
- Keep away from wet, magnetic, and flammable surfaces or substances.
- Air vents should be kept clean and unobstructed at all times.
- Any external impact may cause damage to the operation of this unit.
- Be sure this product is properly grounded (earthed) in order to prevent the risk of electrical shock.
- Turn off and unplug power before adding or removing Input/Output Boards.
- Input/Output Boards may be damaged when they are replaced with power turned on.
- Use surge protectors and/or AC line conditioners when powering this product.
- Only use a fuse(s) with the correct fuse rating in your enclosure.
- Make sure the product is on or attached to a stable surface.

If you experience any malfunctioning of product or have any question as to operation of the product, please contact our customer service center.

PureLink[™] Tel: 201.488.3232 Email: support@purelinkav.com

1.2 Product Introduction

Pure fiber optic cable for video, audio, and control signal

PM series Fiber Optic (2 LC) extension system is designed to transmit video (DVI, HDMI or VGA), audio (Embedded or analog stereo audio), control (RS232/422 and IR) over a **pure LC to LC fiber optic cable** for long distance up to 6,600ft. This optical connection enables to minimize electrical noise and EMI free that is ideal for long distance extension of high definition HDMI/DVI or VGA video signal, HDMI embedded audio or 3.5mm stereo analog audio, and control signal.

1.3 Package Contents

Please make sure all of the following items are included in the package:

- 1) One of PM-FT101, FT102, FT103 Transmitter Module or
- 2) One of PM-FR101, FR102, FR103 Receiver Module
- 3) 5pin Phoenix Connector for RS-232/422
- 4) DC 12V Power Supply Unit with a Power Cord

Chapter 2. Features and Specifications

2.1 Features

- Transmitters directly compatible with PM Fiber Optic Input Board PM Fiber Optic (2 LC) Transmitters can send signal directly to PM series Matrix Router's Fiber Optic Input Board, eliminating the need of matching Receiver.
- Receivers directly compatible with PM Fiber Optic Output Board PM Fiber Optic (2 LC) Receivers can receive signal directly from PM series Matrix Router's Fiber Optic Output Board, eliminating the need of matching Transmitter.

HDMI v1.4, 3D Support

Adopting latest HDMI version 1.4 enables to support 3D, 48-Bit Deep Color, 4K x 2K resolution and 7.1 Channel Dolby TruHD & DTS MasterHD

Auto-EDID (EDID Library, Emulation)

PureLink's EDID library and emulation features failsafe EDID capture & storage to provide constant and continuous EDID for source devices.

HDCP Compliant

Various Transmitter and Receiver Choices

There are three different type of transmitters and three different type of receivers to make today's sophisticated digital AV environment simple and flexible.

RF6 1RU Rack Mountable Version Available

PM-FT101, PM-FT102, PM-FR101, and PM-FR102 are also available in PureLink's popular RF6 Rack Mountable Extension Center Modules.

Analog Support (VGA and Component)

On PM-FT102 and PM-FT103 series, there are two video inputs; DVI/HDMI and VGA, which are selectable via front panel button or serial command when it is connected PM series Matrix Router. VGA port is designed to take component (YPbPr) signal with appropriate adapters or cables.

USB Firmware Update

Long Distance Transmission up to 6,600ft (2,000 m)

Plug-N-Play

- Resolutions up to WUXGA 1920x1200, HD 1080p @ 60Hz, and 4K2K
- Integrated Noise-cancellation and Error-correct Logic for both Input and Output Ports to prevent any damage caused by Electrical Noise.

2.2 Specifications

Transmitters :

PM-FT101 : Standalone type (Loop Through)

Input: HDMI + 3.5mm stereo audio (x1) + RS-232/422 Output: Fiber Optic (2 LC) and HDMI Loop-Through 6,600ft, Compatible with PM-FIS4 input board



Front Connection Ports:

- Power S/W: Power On/Off switch
- Power LED: Power status indicator
- Status LED: Video signal presence indicator
- HDMI LED: HDMI signal indicator
- EDID save S/W: EDID save button
- EDID select S/W: EDID library function selection rotary switch
- Firmware: USB firmware update port

Back Connection Ports:HDMI/DVI In: HDMI/DVI input portHDMI/DVI Out: HDMI/DVI Loop-thru output portAudio In: Stereo audio input port2 LC: Fiber Optic output portRS-232/422: RS-232/422 communication portDC In: DC 12V Power port

Model Name	PM-FT101 (HDMI version), PM-FT102-D (DVI version)			
Input Signal	DVI / HDMI (TMDS) 3.5mm stereo audio			
Output Signal	Fiber Optical Output (> -10dbm (after 6,600ft (2km) transmission)) DVI / HDMI (Loop-thru)			
Extinction Ratio	> 4db (after 6,600ft (2km) transmission)			
Data Transmission Speed	3.4 Gbps/ch, Total 10.2 Gbps Max			
Supporting Display Resolutions	PC: VGA ~ WUXGA (up to 1920 x 1200 @60Hz) HDTV: 480i ~ 1080p, 2K4K			
Max. Distance	Single Mode Fiber: 1920 x 1200 @ 60Hz or at 1080p : 6,600 ft (2km) Multi Mode Fiber: 1920 x 1200 @ 60Hz or at 1080p : 1,650 ft (500m)			
Connector Type	DVI 29P/HDMI 19P Female (x 2) 3.5mm Stereo Jack 2 LC Optical Connector 3P /3.5MM Terminal Block (for Power) 5P /3.5MM Terminal Block (for RS-232/422) Mini USB (for firmware update)			
Conformations	DVI 1.0 , HDMI 1.4			
HDCP Compliance	Yes			
Power Rating	DC +12V, 4Watts Max			
Dimension	6.3' x 4.4' x 1.7' (160 x 112 x 42 mm)			
Weight	1.43 lbs (0.65 Kg)			

PM-FT102 : Standalone type (2x1 switch)

Input: Selectable HDMI/DVI or VGA + 3.5mm stereo audio (x2) +

RS-232/422

Output: Fiber Optic (2 LC)

6,600ft, Compatible with PM-FIS4 input board



Front Connection Ports:

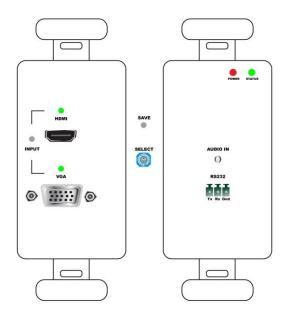
Power S/W: Power On/Off switch Power LED: Power status indicator Status LED: Video signal presence indicator HDMI LED: HDMI signal indicator VGA LED: VGA (or component) signal indicator EDID save S/W: EDID save button EDID select S/W: EDID library function selection rotary switch Firmware: USB firmware update port

Back Connection Ports:

HDMI/DVI In: HDMI/DVI input port VGA In: VGA (or component) input port Audio In: Stereo audio input port 2 LC: Fiber Optic output port RS-232/422: RS-232/422 communication port DC In: DC 12V Power port

[
Model Name	PM-FT102 (HDMI version), PM-FT102-D (DVI version)			
land Olan al	DVI / HDMI (TMDS), VGA (supports YPbPr component)			
Input Signal	3.5mm stereo audio			
Output Signal	Fiber Optical Output (> -10dbm (after 6,600ft (2km) transmission))			
Extinction Ratio	> 4db (after 6,600ft (2km) transmission)			
Data Transmission Speed	3.4 Gbps/ch, Total 10.2 Gbps Max			
	PC: VGA ~ WUXGA			
Supporting Display Resolutions	(up to 1920 x 1200 @60Hz)			
	HDTV: 480i ~ 1080p, 2K4K			
Max. Distance	Single Mode Fiber: 1920 x 1200 @ 60Hz or at 1080p : 6,600 ft (2km)			
Max. Distance	Multi Mode Fiber: 1920 x 1200 @ 60Hz or at 1080p : 1,650 ft (500m)			
	DVI 29P/HDMI 19P Female (x 2)			
	3.5mm Stereo Jack			
Connector Type	2 LC Optical Connector			
	3P /3.5MM Terminal Block (for Power)			
	5P /3.5MM Terminal Block (for RS-232/422)			
	Mini USB (for firmware update)			
Conformations	DVI 1.0 , HDMI 1.4			
HDCP Compliance	Yes			
Power Rating	DC +12V, 4Watts Max			
Dimension	6.3' x 4.4' x 1.7' (160 x 112 x 42 mm)			
Weight	1.43 lbs (0.65 Kg)			

PM-FT103 : Wall plate type (2x1 switch), 2 Gang Decora style, white finish.
Input: Selectable HDMI or VGA + 3.5mm stereo audio (x1) + RS-232
Output: Fiber Optic (2 LC)
6,600ft, Compatible with PM-FIS4 input board



Front Connection Ports:

Power LED: Power status indicator Status LED: Video signal presence indicator HDMI LED: HDMI signal indicator VGA LED: VGA (or component) signal indicator EDID save S/W: EDID save button EDID select S/W: EDID library function selection rotary switch HDMI/DVI In: HDMI/DVI input port VGA In: VGA (or component) input port Audio In: Stereo audio input port RS-232: RS-232 communication port

Back Connection Ports:

2 LC: Fiber Optic Output Port

DC In: DC 12V Power port

Model Name	PM-FT103
Input Signal	DVI / HDMI (TMDS), VGA (supports YPbPr component) 3.5mm stereo audio
Output Signal	Fiber Optical Output (> -10dbm (after 6,600ft (2km) transmission))

Extinction Ratio	> 4db (after 6,600ft (2km) transmission)			
Data Transmission Speed	3.4 Gbps/ch, Total 10.2 Gbps Max			
	PC: VGA ~ WUXGA			
Supporting Display Resolutions	(up to 1920 x 1200 @60Hz)			
	HDTV: 480i ~ 1080p, 2K4K			
	Single Mode Fiber: 1920 x 1200 @ 60Hz or at 1080p : 6,600 ft (2km)			
Max. Distance	Multi Mode Fiber: 1920 x 1200 @ 60Hz or at 1080p : 1,650 ft (500m)			
	HDMI 19P Female			
	VGA Female			
Connector Type	3.5mm Stereo Jack			
	2 LC Optical Connector			
	3P /3.5MM Terminal Block (for Power)			
	3P /3.5MM Terminal Block (for RS-232)			
Conformations	DVI 1.0 , HDMI 1.4			
HDCP Compliance	Yes			
Power Rating	DC +12V, 4Watts Max			
Dimension	2 Gang Decora style, actual dimension will be updated			
Weight	TBD			

Transmitter Input Signal Characteristics

Input Signal	Description	Unit	Min	Typical	Max	Remarks
	DC Voltage	VDC	11.5	12	12.5	
DC input	Power Consumption	Watts	13.5	13.8	14.4	
VGA input (15Pin)	Video Level	mVp-p		700		
DVI input (29Pin DVI)	Differential Output	mVp-p	450	510	570	TMDS Interface
HDMI input (19Pin)	Differential Output	mVp-p	400		600	TMDS Interface

Transmitter Output Signal Characteristics

Output Signal	Symbol	Unit	Min	Typical	Max	Remarks
Emission Center Wavelength	Лс1 Лс2	nm	1260 1480	1310 1550	1360 1580	

Analog Video Signal Supported Resolution

- 640*480 60Hz	- 1024*768 60Hz	- 720*480p 60Hz
- 640*480 72Hz	- 1024*768 70Hz	- 720*576p 50Hz
- 640*480 75Hz	- 1024*768 75Hz	- 1280*720p 60Hz
- 640*480 85Hz	- 1024*768 85Hz	- 1280*720p 50Hz
- 800*600 56Hz	- 1280*1024 60Hz	- 1920*1080i 60Hz
- 800*600 60Hz	- 1280*1024 75Hz	- 1920*1080i 50Hz
- 800*600 72Hz	- 1280*1024 85Hz	- 1920*1080p 60Hz
- 800*600 75Hz	- 1600*1200 60Hz	- 1920*1080p 50Hz
- 800*600 85Hz	- 1920*1200 60Hz	

Digital Video Signal Supported Resolution:

- PC resolution: VGA ~ WUXGA @ 60Hz (1920 x 1200 @ 60Hz)
- HDTV resolution: 480i ~ 1080p @ 60Hz, 4K2K

PM Fiber Optic Transmitter Compatibility Chart

Transmitters Compatibility	PM-FT101	PM-FT102	PM-FT103
PM Extender Compatibility	PM-FR101	PM-FR101	PM-FR101
	PM-FR102	PM-FR102	PM-FR102
	PM-FR103	PM-FR103	PM-FR103

RF6 Compatibility	PM-FR101-RF6	PM-FR101-RF6	PM-FR101-RF6
	PM-FR102-RF6	PM-FR102-RF6	PM-FR102-RF6
PM Matrix Board Compatibility	PM-FIS4	PM-FIS4	PM-FIS4

Receivers :

PM-FR101 : Standalone type.

Input: Fiber Optic (2 LC) Output: HDMI + 3.5mm stereo audio + RS-232/422 6,600ft, Compatible with PM-FOS4 output board



Front Connection Ports:

Power S/W: Power On/Off switch Power LED: Power status indicator Status LED: Video signal presence indicator Firmware: USB firmware update port

Back Connection Ports:

HDMI/DVI Out: HDMI/DVI output port Audio Out: Stereo audio output port 2 LC: Fiber Optic Input port RS-232/422: RS-232/422 communication port DC In: DC 12V Power port

Model NamePM-FR101 (HDMI version), PM-FR101-D (DVI version)Input SignalFiber Optical Output (> -10dbm (after 6,600ft (2km) transmission))Extinction Ratio> 4db (after 6,600ft (2km) transmission)Output SignalDVI / HDMI (TMDS) 3.5mm stereo audioData Transmission Speed3.4 Gbps/ch, Total 10.2 Gbps MaxPC: VGA ~ WUXGA (up to 1920 x 1200 @60Hz) HDTV: 480i ~ 1080p, 2K4KMax. DistanceSingle Mode Fiber: 1920 x 1200 @ 60Hz or at 1080p : 6,600 ft (2km) Multi Mode Fiber: 1920 x 1200 @ 60Hz or at 1080p : 1,650 ft (500m)DVI 29P/HDMI 19P Female 3.5mm Stereo Jack 2 LC Optical Connector 3P /3.5MM Terminal Block (for Power) 5P /3.5MM Ter		
Extinction Ratio> 4db (after 6,600ft (2km) transmission)Output SignalDVI / HDMI (TMDS) 3.5mm stereo audioData Transmission Speed3.4 Gbps/ch, Total 10.2 Gbps MaxSupporting Display ResolutionsPC: VGA ~ WUXGA (up to 1920 x 1200 @ 60Hz) HDTV: 480i ~ 1080p, 2K4KMax. DistanceSingle Mode Fiber: 1920 x 1200 @ 60Hz or at 1080p : 6,600 ft (2km) Multi Mode Fiber: 1920 x 1200 @ 60Hz or at 1080p : 1,650 ft (500m)DVI 29P/HDMI 19P Female 3.5mm Stereo Jack2.LC Optical Connector 3P /3.5MM Terminal Block (for Power) 5P /3.5MM Terminal Block (for RS-232/422) Mini USB (for firmware update)ConformationsDVI 1.0, HDMI 1.4HDCP ComplianceYesPower RatingDC +12V, 2.0 Watts MaxDimension6.3' x 4.4' x 1.7' (160 x 112 x 42 mm)	Model Name	PM-FR101 (HDMI version), PM-FR101-D (DVI version)
Output SignalDVI / HDMI (TMDS) 3.5mm stereo audioData Transmission Speed3.4 Gbps/ch, Total 10.2 Gbps MaxSupporting Display ResolutionsPC: VGA ~ WUXGA (up to 1920 x 1200 @ 60Hz) HDTV: 480i ~ 1080p, 2K4KMax. DistanceSingle Mode Fiber: 1920 x 1200 @ 60Hz or at 1080p : 6,600 ft (2km) Multi Mode Fiber: 1920 x 1200 @ 60Hz or at 1080p : 1,650 ft (500m)DVI 29P/HDMI 19P Female 3.5mm Stereo Jack 2 LC Optical Connector 3P /3.5MM Terminal Block (for Power) 5P /3.5MM Terminal Block (for RS-232/422) Mini USB (for firmware update)ConformationsDVI 1.0 , HDMI 1.4HDCP ComplianceYesPower RatingDC +12V, 2.0 Watts MaxDimension6.3' x 4.4' x 1.7' (160 x 112 x 42 mm)	Input Signal	Fiber Optical Output (> -10dbm (after 6,600ft (2km) transmission))
Output Signal3.5mm stereo audioData Transmission Speed3.4 Gbps/ch, Total 10.2 Gbps MaxSupporting Display ResolutionsPC: VGA ~ WUXGA (up to 1920 x 1200 @60Hz) HDTV: 480i ~ 1080p, 2K4KMax. DistanceSingle Mode Fiber: 1920 x 1200 @ 60Hz or at 1080p : 6,600 ft (2km) Multi Mode Fiber: 1920 x 1200 @ 60Hz or at 1080p : 1,650 ft (500m)DVI 29P/HDMI 19P Female 3.5mm Stereo Jack 2 LC Optical Connector 3P /3.5MM Terminal Block (for Power) 5P /3.5MM Terminal Block (for RS-232/422) Mini USB (for firmware update)ConformationsDVI 1.0 , HDMI 1.4HDCP ComplianceYesPower RatingDC +12V, 2.0 Watts Max 6.3' x 4.4' x 1.7' (160 x 112 x 42 mm)	Extinction Ratio	> 4db (after 6,600ft (2km) transmission)
Speed3.4 Gbps/cfi, Total 10.2 Gbps MaxSupporting Display ResolutionsPC: VGA ~ WUXGA (up to 1920 x 1200 @ 60Hz) HDTV: 480i ~ 1080p, 2K4KMax. DistanceSingle Mode Fiber: 1920 x 1200 @ 60Hz or at 1080p : 6,600 ft (2km) Multi Mode Fiber: 1920 x 1200 @ 60Hz or at 1080p : 1,650 ft (500m)Connector TypeDVI 29P/HDMI 19P Female 3.5mm Stereo Jack 2 LC Optical Connector 3P /3.5MM Terminal Block (for Power) 5P /3.5MM Terminal Block (for RS-232/422) Mini USB (for firmware update)ConformationsDVI 1.0 , HDMI 1.4HDCP ComplianceYesPower RatingDC +12V, 2.0 Watts Max 6.3' x 4.4' x 1.7' (160 x 112 x 42 mm)	Output Signal	
Supporting Display Resolutions(up to 1920 x 1200 @ 60Hz) HDTV: 480i ~ 1080p, 2K4KMax. DistanceSingle Mode Fiber: 1920 x 1200 @ 60Hz or at 1080p : 6,600 ft (2km) Multi Mode Fiber: 1920 x 1200 @ 60Hz or at 1080p : 1,650 ft (500m)DVI 29P/HDMI 19P Female 3.5mm Stereo Jack 2 LC Optical Connector 3P /3.5MM Terminal Block (for Power) 5P /3.5MM Terminal Block (for RS-232/422) Mini USB (for firmware update)ConformationsDVI 1.0 , HDMI 1.4HDCP ComplianceYesPower RatingDC +12V, 2.0 Watts MaxDimension6.3' x 4.4' x 1.7' (160 x 112 x 42 mm)		3.4 Gbps/ch, Total 10.2 Gbps Max
HDTV: 480i ~ 1080p, 2K4KMax. DistanceSingle Mode Fiber: 1920 x 1200 @ 60Hz or at 1080p : 6,600 ft (2km) Multi Mode Fiber: 1920 x 1200 @ 60Hz or at 1080p : 1,650 ft (500m)DVI 29P/HDMI 19P Female 3.5mm Stereo Jack 2 LC Optical Connector 3P /3.5MM Terminal Block (for Power) 5P /3.5MM Terminal Block (for RS-232/422) Mini USB (for firmware update)ConformationsDVI 1.0 , HDMI 1.4HDCP ComplianceYesPower RatingDC +12V, 2.0 Watts MaxDimension6.3' x 4.4' x 1.7' (160 x 112 x 42 mm)		PC: VGA ~ WUXGA
Max. DistanceSingle Mode Fiber: 1920 x 1200 @ 60Hz or at 1080p : 6,600 ft (2km) Multi Mode Fiber: 1920 x 1200 @ 60Hz or at 1080p : 1,650 ft (500m)Connector TypeDVI 29P/HDMI 19P Female 3.5mm Stereo Jack 2 LC Optical Connector 3P /3.5MM Terminal Block (for Power) 5P /3.5MM Terminal Block (for RS-232/422) Mini USB (for firmware update)ConformationsDVI 1.0 , HDMI 1.4HDCP ComplianceYesPower RatingDC +12V, 2.0 Watts MaxDimension6.3' x 4.4' x 1.7' (160 x 112 x 42 mm)	Supporting Display Resolutions	(up to 1920 x 1200 @60Hz)
Max. DistanceMulti Mode Fiber: 1920 x 1200 @ 60Hz or at 1080p : 1,650 ft (500m)Multi Mode Fiber: 1920 x 1200 @ 60Hz or at 1080p : 1,650 ft (500m)DVI 29P/HDMI 19P Female 3.5mm Stereo Jack 2 LC Optical Connector 3P /3.5MM Terminal Block (for Power) 		HDTV: 480i ~ 1080p, 2K4K
Multi Mode Fiber: 1920 x 1200 @ 60Hz or at 1080p : 1,650 ft (500m)DVI 29P/HDMI 19P Female 3.5mm Stereo Jack 2 LC Optical Connector 3P /3.5MM Terminal Block (for Power) 5P /3.5MM Terminal Block (for RS-232/422) Mini USB (for firmware update)ConformationsDVI 1.0 , HDMI 1.4HDCP ComplianceYesPower RatingDC +12V, 2.0 Watts MaxDimension6.3' x 4.4' x 1.7' (160 x 112 x 42 mm)		Single Mode Fiber: 1920 x 1200 @ 60Hz or at 1080p : 6,600 ft (2km)
Connector Type3.5mm Stereo Jack 2 LC Optical Connector 3P /3.5MM Terminal Block (for Power) 5P /3.5MM Terminal Block (for RS-232/422) Mini USB (for firmware update)ConformationsDVI 1.0 , HDMI 1.4HDCP ComplianceYesPower RatingDC +12V, 2.0 Watts MaxDimension6.3' x 4.4' x 1.7' (160 x 112 x 42 mm)	Max. Distance	Multi Mode Fiber: 1920 x 1200 @ 60Hz or at 1080p : 1,650 ft (500m)
Connector Type2 LC Optical Connector 3P /3.5MM Terminal Block (for Power) 5P /3.5MM Terminal Block (for RS-232/422) Mini USB (for firmware update)ConformationsDVI 1.0 , HDMI 1.4HDCP ComplianceYesPower RatingDC +12V, 2.0 Watts MaxDimension6.3' x 4.4' x 1.7' (160 x 112 x 42 mm)		DVI 29P/HDMI 19P Female
Connector Type3P /3.5MM Terminal Block (for Power) 5P /3.5MM Terminal Block (for RS-232/422) Mini USB (for firmware update)ConformationsDVI 1.0 , HDMI 1.4HDCP ComplianceYesPower RatingDC +12V, 2.0 Watts MaxDimension6.3' x 4.4' x 1.7' (160 x 112 x 42 mm)		3.5mm Stereo Jack
3P /3.5MM Terminal Block (for Power)5P /3.5MM Terminal Block (for RS-232/422)Mini USB (for firmware update)ConformationsDVI 1.0 , HDMI 1.4HDCP ComplianceYesPower RatingDC +12V, 2.0 Watts MaxDimension6.3' x 4.4' x 1.7' (160 x 112 x 42 mm)	Connector Type	2 LC Optical Connector
Mini USB (for firmware update)ConformationsDVI 1.0 , HDMI 1.4HDCP ComplianceYesPower RatingDC +12V, 2.0 Watts MaxDimension6.3' x 4.4' x 1.7' (160 x 112 x 42 mm)		3P /3.5MM Terminal Block (for Power)
ConformationsDVI 1.0 , HDMI 1.4HDCP ComplianceYesPower RatingDC +12V, 2.0 Watts MaxDimension6.3' x 4.4' x 1.7' (160 x 112 x 42 mm)		5P /3.5MM Terminal Block (for RS-232/422)
HDCP ComplianceYesPower RatingDC +12V, 2.0 Watts MaxDimension6.3' x 4.4' x 1.7' (160 x 112 x 42 mm)		Mini USB (for firmware update)
Power Rating DC +12V, 2.0 Watts Max Dimension 6.3' x 4.4' x 1.7' (160 x 112 x 42 mm)	Conformations	DVI 1.0 , HDMI 1.4
Dimension 6.3' x 4.4' x 1.7' (160 x 112 x 42 mm)	HDCP Compliance	Yes
	Power Rating	DC +12V, 2.0 Watts Max
Weight 1.43 lbs (0.65 Kg)	Dimension	6.3' x 4.4' x 1.7' (160 x 112 x 42 mm)
	Weight	1.43 lbs (0.65 Kg)

PM-FR102 : Standalone type. Built-in auto scaler Input: Fiber Optic (2 LC)

Output: HDMI + 3.5mm stereo audio + RS-232/422 6,600ft, Compatible with PM-FOS4 output board



Front Connection Ports:

Power S/W: Power On/Off switch LCD Display: 16*2 LCD display ▲▼ ◀ ►: Menu navigation button MENU: Menu and Enter button EXIT: Cancel and Exit button

Back Connection Ports:

HDMI/DVI Out: HDMI/DVI output port Audio Out: Stereo audio output port 2 LC: Fiber Optic Input port RS-232/422: RS-232/422 communication port DC In: DC 12V Power port

Model Name	PM-FR102 (HDMI version), PM-FR102-D (DVI version)	
Input Signal	Fiber Optical Output (> -10dbm (after 6,600ft (2km) transmission))	
Extinction Ratio	> 4db (after 6,600ft (2km) transmission)	
Output Signal	DVI / HDMI (TMDS) 3.5mm stereo audio	
Data Transmission Speed	3.4 Gbps/ch, Total 10.2 Gbps Max	
Supporting Display Resolutions	PC: VGA ~ WUXGA (up to 1920 x 1200 @60Hz) HDTV: 480i ~ 1080p, 2K4K	

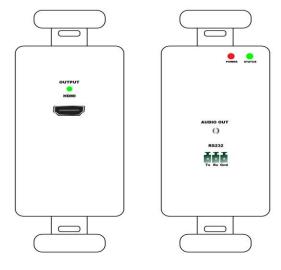
Max. Distance	Single Mode Fiber: 1920 x 1200 @ 60Hz or at 1080p : 6,600 ft (2km) Multi Mode Fiber: 1920 x 1200 @ 60Hz or at 1080p : 1,650 ft (500m)
	DVI 29P/HDMI 19P Female
	3.5mm Stereo Jack
Connector Type	2 LC Optical Connector
	3P /3.5MM Terminal Block (for Power)
	5P /3.5MM Terminal Block (for RS-232/422)
	Mini USB (for firmware update)
Conformations	DVI 1.0 , HDMI 1.4
Image Scaler	Sigma Design GF9452A
HDCP Compliance	Yes
Power Rating	DC +12V, 4 Watts Max
Dimension	6.3' x 5.7' x 1.7' (160 x 145 x 42 mm)
Weight	1.77 lbs (0.80 Kg)
User Control	6 Buttons Control (LCD and OSD)

PM-FR103 : Wall plate type, 2 Gang Decora style, white finish.

Input: Fiber Optic (2 LC)

Output: HDMI + 3.5mm stereo audio + RS-232

6,600ft, Compatible with PM-FOS4 output board



Front Connection Ports:

Power LED: Power status indicator

Status LED: Video signal presence indicator

HDMI Out: HDMI output port

Audio Out: Stereo audio output port

RS-232: RS-232 communication port

Back Connection Ports:

2 LC: Fiber Optic Input port

DC In: DC 12V Power port

Model Name	PM-FR103
Input Signal	Fiber Optical Output (> -10dbm (after 6,600ft (2km) transmission))
Extinction Ratio	> 4db (after 6,600ft (2km) transmission)
Output Signal	DVI / HDMI (TMDS) 3.5mm stereo audio
Data Transmission Speed	3.4 Gbps/ch, Total 10.2 Gbps Max
Supporting Display Resolutions	PC: VGA ~ WUXGA (up to 1920 x 1200 @60Hz) HDTV: 480i ~ 1080p, 2K4K
Max. Distance	Single Mode Fiber: 1920 x 1200 @ 60Hz or at 1080p : 6,600 ft (2km) Multi Mode Fiber: 1920 x 1200 @ 60Hz or at 1080p : 1,650 ft (500m)
Connector Type	HDMI 19P Female 3.5mm Stereo Jack 2 LC Optical Connector 3P /3.5MM Terminal Block (for Power) 3P /3.5MM Terminal Block (for RS-232)
Conformations	DVI 1.0 , HDMI 1.4
Image Scaler	Sigma Design GF9452A
HDCP Compliance	Yes
Power Rating	DC +12V, 2 Watts Max
Dimension	2 Gang Decora style, actual dimension will be updated
Weight	TBD

Input Signal	Description (Symbol)	Unit	Min	Typical	Max	Remarks
	DC Voltage	VDC	11.5	12	12.5	
DC input	Power Consumption	Watts	13.5	13.8	14.4	
Emission Center Wavelength	Λc1 Λc2	nm	1260 1480	1310 1550	1360 1580	

Receiver Input Signal Characteristics

Receiver Output Signal Characteristics

Output Signal	Description	Unit	Min	Typical	Input Signal	Remarks
HDMI Output (19Pin)	Differential Output	mVp-p	400		600	TMDS Interface

Scaling Receiver (PM-FR102/PM-FR102-D) Supported Output Resolution

- Auto Time Set	- 1920*1080p 50Hz	- 1280*1024 75Hz
- 720*483p 59.94Hz	- 1920*1080p 59.94Hz	- 1280*1024 85Hz
- 720*576p 50Hz	- 1920*1080p 60Hz	- 1360*768 60Hz
- 1280*720p 50Hz	- 800*600 60Hz	- 1366*768 50Hz
- 1280*720p 59.94Hz	- 800*600 75Hz	- 1400*900 60Hz
- 1280*720p 60Hz	- 1024*768 60Hz	- 1600*1200 60Hz
- 1920*1080i 25(50)Hz	- 1024*768 75Hz	- 1920*1200 60Hz
- 1920*1080i 29.7(59.94)Hz	- 1024*768 85Hz	- 1920*1080p 60Hz
- 1920*1080i 30(60)Hz	- 1280*1024 60Hz	

Scaling Receiver's Output resolution can be set via front panel control button or serial command from PM Series Matrix Router.

OE: Output Extender Scaler Timing Select

The "OE" is an initiation command for Output Extender Scaler timing selection. The characters and numbers that follow the "OE" command tell the system, set scaling

timing on selected Output. The last character "!" is found at the end of a command code which tells the system to execute the command. For a complete list of command characters and their functions, see examples below.

✓ OE command only applies to the HDMI with scaling Board and CAT5e/Fiber Output Board with PM-CR102 (CAT5e) and PM-FR102 (Fiber) Extender Receiver.

T00	Auto	T09	1080p (50Hz)	T18	SXGA (1280x1024@75Hz)
T01	480p (60Hz)	T10	1080p (59Hz)	T19	SXGA (1280x1024@85Hz)
T02	576p (50Hz)	T11	1080p (60Hz)	T20	UXGA (1600x1200@60Hz)
T03	720p (50Hz)	T12	SVGA (800x600@60Hz)	T21	1360x768@60Hz
T04	720p (59Hz)	T13	SVGA (800x600@75Hz)	T22	1366x768@60Hz
T05	720p (60Hz)	T14	XGA (1024x768@60Hz)	T23	1440x900@60Hz
T06	1080i (50Hz)	T15	XGA (1024x768@75Hz)	T24	1920x1200@60Hz
T07	1080i (59Hz)	T16	XGA (1024x768@85Hz)		
T08	1080i (60Hz)	T17	SXGA (1280x1024@60Hz	<u>z</u>)	
1					

Example:

Command Codes	Action	
*255OEO01T00! ⊷	Set Output 1 Extender Scaler timing to Auto	
*2550E002T11!	Set Output 2 Extender Scaler timing to 1080p	

PM Fiber Optic Receiver Compatibility Chart

Receivers Compatibility	PM-FR101	PM-FR102	PM-FR103
PM Extender Compatibility	PM-FT101	PM-FT101	PM-FT101
	PM-FT102	PM-FT102	PM-FT102
	PM-FT103	PM-FT103	PM-FT103
RF6 Compatibility	PM-FT101-RF6	PM-FT101-RF6	PM-FT101-RF6
	PM-FT102-RF6	PM-FT102-RF6	PM-FT102-RF6
PM Matrix Board Compatibility	PM-FOS4	PM-FOS4	PM-FOS4

Operation and Reliability Specification

- 1. Operating Environment Temperature : 50F ~ 104F (10 ℃~ 40 ℃) Humidity : 10% ~ 80% Altitude : 3,000m Max.
- 2. Transit Environment Temperature : -13F ~ 140F (-25℃~ 60℃) Humidity : 5% ~ 95% Altitude : 15,000m Max.
- 3. Storage Environment

Temperate	ure :-4F~-49F (-20℃~45℃)
Humidity	: 5% ~ 95%
Altitude	: 3,000m Max.

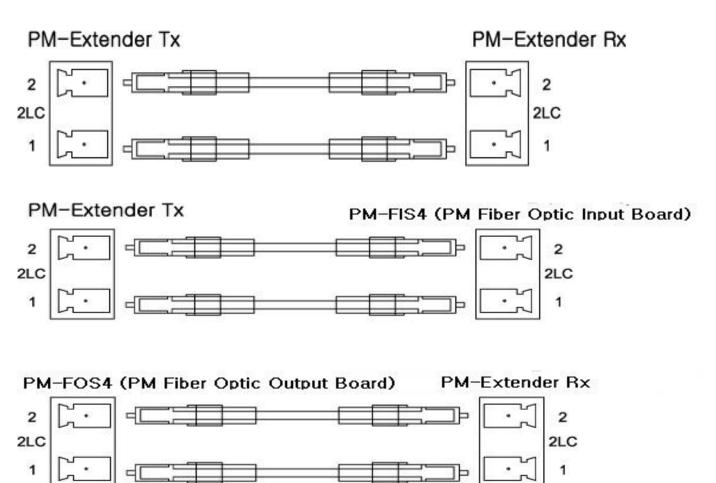
4. Reliability

MTBF: 90% at over 50,000 hours aging test In compliance with LCD Monitor reliability test standard

Chapter 3. Installation and Operating Instruction

Installation Connection Instruction

- 1. Turn off both the video source and the display before connecting any cables
- 2. Connect LC terminated fiber optic cable between transmitter and receiver according to the picture below;



- 3. Connect DVI, HDMI, or VGA cable between the source and the transmitter AND the receiver and the display
- 4. Connect the power supply unit to both transmitter and receiver module
- 5. Turn on display
- 6. Turn on source

Operating Instruction

EDID

PM series Extenders provide Auto EDID management system; easy and fail safe way to handle EDID, via EDID library system and EDID emulation.

What's EDID?

Extended Display Identification Data (EDID) is an information set that digital display provides to describe its capabilities to a Video source. Video source will know what kinds of displays are connected and it will determine which resolution to Output according to the EDID information received from the display.

The EDID normally includes manufacturer name and serial number, sets of capable resolution including native resolution, supported timing, pixel mapping data (for digital displays only) and etc.

In a digital connectivity environment; in order to support the maximum resolution of connected monitor, EDID handshake is a critical because improper EDID handshake between sources to the display will result in no image on the display.

EDID handshake may sound simple; however, with multiple peripheral devices within the chain, display's EDID information easily get lost or blocked while it is traveling to the source device.

PM series Extenders provide Auto EDID management system to meet today's sophisticated digital connectivity integration environment.

Auto EDID management system

EDID library

14 most widely used EDID data is pre-programmed internal EEPROM chipset which user can take and save onto the PM series transmitter.

EDID library list

①800 x 600 @ 60Hz	②1024 x 768 @ 60Hz	31280 x 768 @ 60Hz
④1280 x 1024 @ 60Hz	⑤1360 x 768 @ 60Hz	⑥1366 x 768 @ 60Hz
⑦1400 x 1050 @ 60Hz	⑧1600 x 900 @ 60Hz	91600 x 1200 @ 60Hz
101680 x 1050 @ 60Hz	11)1920 x 1200 @ 60Hz	120 1080i @ 60Hz
13HD 1080p (2CH)	14HD 1080p (Multi)	15RESERVED

Factory default EDID is set to 1920 x 1080p@60Hz

By optimizing factory default EDID and EDID library feature, in most cases, PM series Extender will work out of the box without any additional configuration.

Emulation

The user can easily save an EDID data from any display devices directly onto the PM series Transmitter. By saving display device's EDID information on the Transmitter, it will act as a display to the Video source.

- * Connect display device to PM series Transmitter's HDMI/DVI port and then press EDID S/W button. It will copy and save display's EDID information to Transmitter's EEPRom.
 - Note) There may be display devices that are not allowing other device to emulate its EDID data.
 - Note) Certain EDID data may not be compatible with some devices, in this case, it is recommended to user scaling option receivers.

3.1 Cable Termination

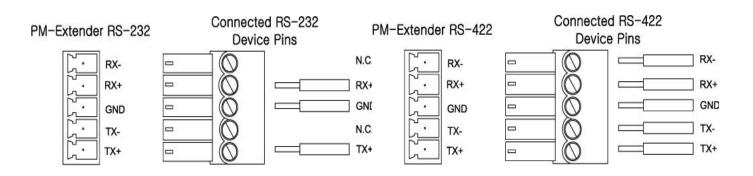
• RS-232/422 cable

RS-232/422 Cable Termination

5-pin Phoenix connector is used for RS-232/422 communication between PM extender Tx/Rx to the devices that are attached.

Pin	RS-232	RS-422
1	Тх	Tx +
2	Not used	Tx -
3	Ground	Ground
4	Rx	Rx +
5	Not used	Rx -

* Pinout from the left



Connector Pin Assignment

DC Input

Part Number	Pin No.	Description	Remark
ECH350R-03	1	VCC(DC12V)	
	2	GND	
	3	GND	

RS232/422

Part Number	Pin No.	Description	Remark
ECH350R-03	1	TXD	
	2	RXD	
	3	GND	

DVI-D Input & Output

Part Number	Pin No.	Description	Remark
	1	TMDS DATA 2M	
	2	TMDS DATA 2P	
	3	TMDS DATA 2/4 Shield	
	4	TMDS DATA 4M(N.C)	
	5	TMDS DATA 4P(N.C)	
	6	DDC Clock	
	7	DDC Data	
	8	N.C	
	9	TMDS DATA 1M	
	10	TMDS DATA 1P	
DVI-D 29pin	11	TMDS DATA 1/3 Shield	
	12	TMDS DATA 3M(N.C)	
	13	TMDS DATA 3P(N.C)	
	14	5V	
	15	GND	
	16	Hot Plug Detect	
	17	TMDS DATA 0M	
	18	TMDS DATA 0P	
	19	TMDS DATA 0/5 Shield	
	20	TMDS DATA 5M(N.C)	
	21	TMDS DATA 5P(N.C)	

22	TMDS DATA Clock Shield	
23	TMDS Clock P	
24	TMDS Clock M	

HDMI Input & Output

Part Number	Pin No.	Description	Remark
	1	TMDS DATA 2P	
	2	TMDS DATA 2 Shield	
	3	TMDS DATA 2M	
	4	TMDS DATA 1P	
	5	TMDS DATA 1 Shield	
	6	TMDS DATA 1M	
	7	TMDS DATA 0P	
	8	TMDS DATA 0 Shield	
	9	TMDS DATA 0M	
HDMI 19pin	10	TMDS Clock P	
	11	TMDS Clock Shield	
	12	TMDS Clock M	
	13	CEC	
	14	RESERVED	
	15	DDC Clock	
	16	DDC DATA	
	17	GND	
	18	+5v	
	19	Hot Plug Detect	

Chapter 4. Additional Information

Manufacturer's Warranty (2-Year)

Dtrovision warrants this PM series Matrix Router to be free from defects in workmanship and materials, under normal use and service, for a period of two (2) year from the date of purchase from Dtrovision or its authorized resellers.

If the product does not operate as warranted during the applicable warranty period, Dtrovision shall, at its option and expense, execute one of the following as necessary:

- 1. Repair the defective product or part
- 2. Deliver to customer and equivalent product or part to replace the defective item
- 3. Refund to customer the purchase price paid for the defective product

All products that are replaced become the property of Dtrovision, LLC. Replacement products may be new or reconditioned. Repaired or replacement products or parts come with a 90-day warranty or the remainder of the warranty period. Dtrovision shall not be responsible for any software, firmware, information, or memory data loss of contained in, stored on, or integrated with any products returned to Dtrovision for repair under warranty.

Customer Service

Any customer service inquiries can be submitted electronically through the Q&A form on our website at www.purelinkav.com. For immediate assistance please contact us at (201) 488-3232 to reach our customer care or tech support team.

FCC/CE Statement

This device complies with part 15 of FCC Rules and EN 55022/55024/61000-3 for CE certification. Operation is subject to the following two conditions: (1) this device may not cause harmful interference, and (2) this device must not accept any interference received, including interference that may cause undesired operation. This equipment has been tested and found to comply with the limits for a Class A digital device, pursuant to part 15 and 2 of FCC Rules and EN 55022/55024/61000-3 for CE certification. These limits are designed to provide reasonable protection against harmful interference when the equipment is operated in a residential installation. This equipment generates, uses, and can radiate radio frequency energy and. if not installed and used in accordance with the instruction guide, may cause harmful interference to radio communications. However, there is no guarantee that interference will not occur in a particular installation. If this equipment does cause harmful interference to radio or television reception, which can be determined by turning the equipment off and on, the user is encouraged to try to correct the interference by one or more of the following measures:

- Re-orient or relocate the receiving antenna.
- Increase the separation between the equipment and the receiver.
- Connect the equipment into an outlet on a circuit different from that to which the receiver is connected.
- Consult a service representative for help.

Properly shielded and grounded cables and connectors must be used in order to comply with FCC/CE emission limits. Changes or modifications not expressly approved by the party responsible for compliance could void the user s authority to operate the equipment.

UL Statement

This device has completed a UL Commercial Inspection and Testing Services for the multimode HDMI cable complied with VW-1 under UL 758. it is validated by the UL file number SV2038 and project number 04CA05353.